Waltly Frame Price Inquiry



Thank you for your interest in Waltly titanium frames.

Please fill in as much information as you can on this form, then save the file and email to sales@waltlyti.com. We will contact you with a CAD drawing and a price quote as soon as possible.

Any specifications you are unsure of can be left blank. If you are unsure about tubing diameter, shape or wall thickness, we can select it for you based on your weight and frame size, optimized for your performance and comfort.

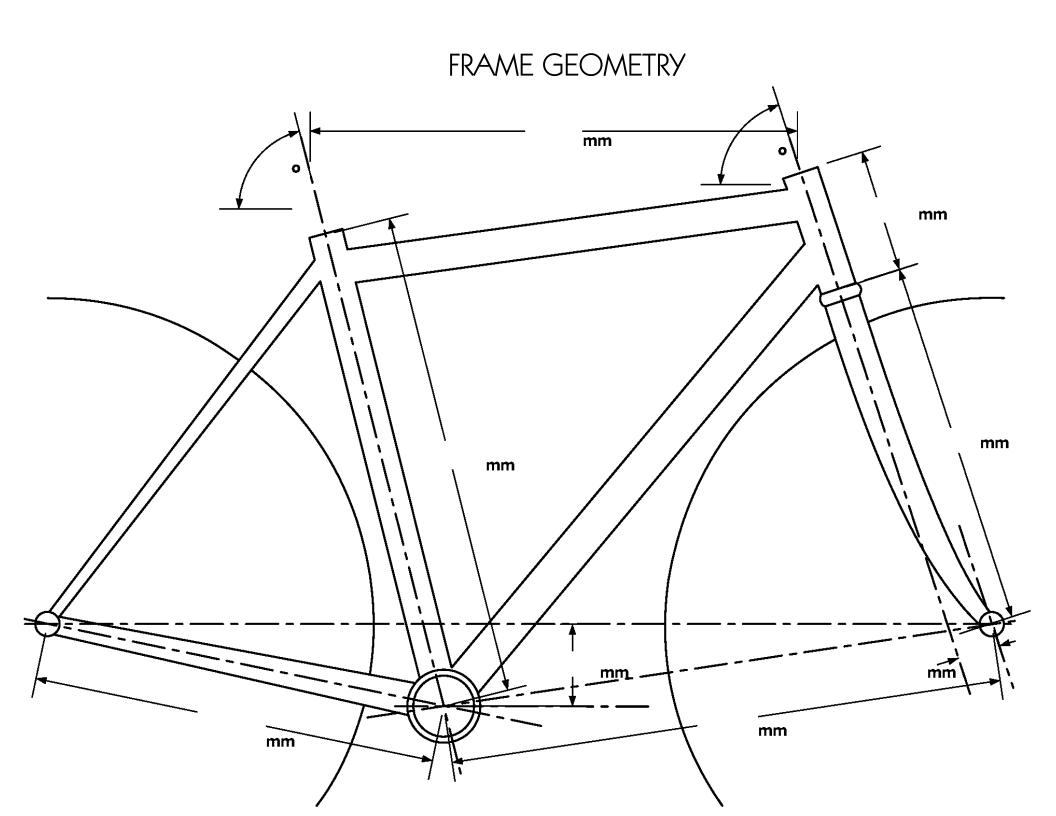
Include any additional requests and details in the body of the email.

Rider Information:	
Name:	
Weight: kg	
Email address:	
Country:(for shipping calculation)	Postal code:

WHY WE DO NOT ASK FOR BODY DIMENSIONS

We are a frame manufacturer and cannot provide in-person fitting services. Body dimensions can only provide rough guidelines for a frame. Other factors such as bicycle type (racing, touring, road, off-road, etc.), riding style, posture and joint flexibility also influence frame geometry. Two people with exactly the same body dimensions may need very different frames if one prefers to be more upright than the other. A rider may even prefer different frame geometries in different years as age, strength and flexibility change.

We strongly suggest that you get a professional fitting from a bike shop with the proper expertise and equipment. However, even that is not the final word on fitting. No formula can take the place of real world sensations. The best way to get a good fit is to copy the geometry of a bike that you are very comfortable on and satisfied with.



FRAME TYPE:

HEAD TUBE:
TOP TUBE:
DOWN TUBE:
SEAT TUBE:
SEAT STAYS:
CHAIN STAYS:
BOTTOM BRACKET:

ISCG 03/05 tab

DROPOUT	S
---------	---

Derailleur hanger Split seat stay with coupler (for Gates CenterTrack belt drive system)

FRAME FINISH:

CUSTOM LOGO (to be supplied later)

WHEEL DETAILS
Rim size:
Maximum tire width:
Rear axle width:
Rear axle type:

ADDITIONAL OPTIONS Kickstand mount: Water bottle bosses: Down tube top Seat tube

Down tube underside

Rack eyelets Fender eyelets BRAKE TYPE: REAR BRAKE CABLE ROUTING (front triangle): REAR BRAKE CABLE ROUTING (rear triangle):

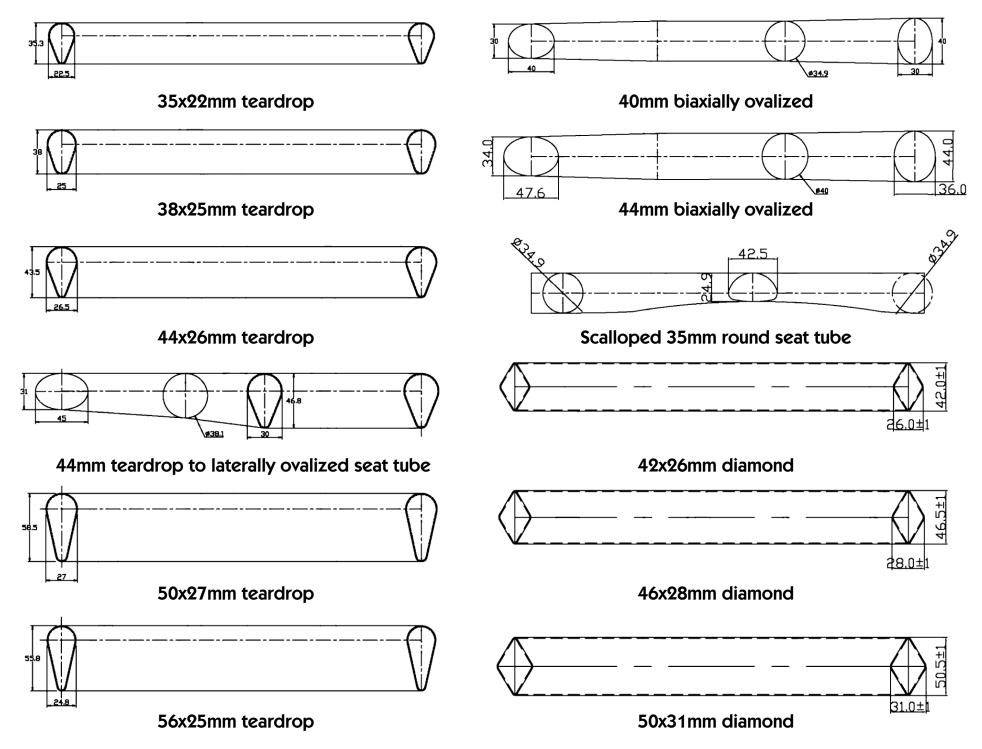
DERAILLEUR CABLE ROUTING (front triangle): DERAILLEUR CABLE ROUTING (rear triangle):

FRONT DERAILLEUR MOUNT:

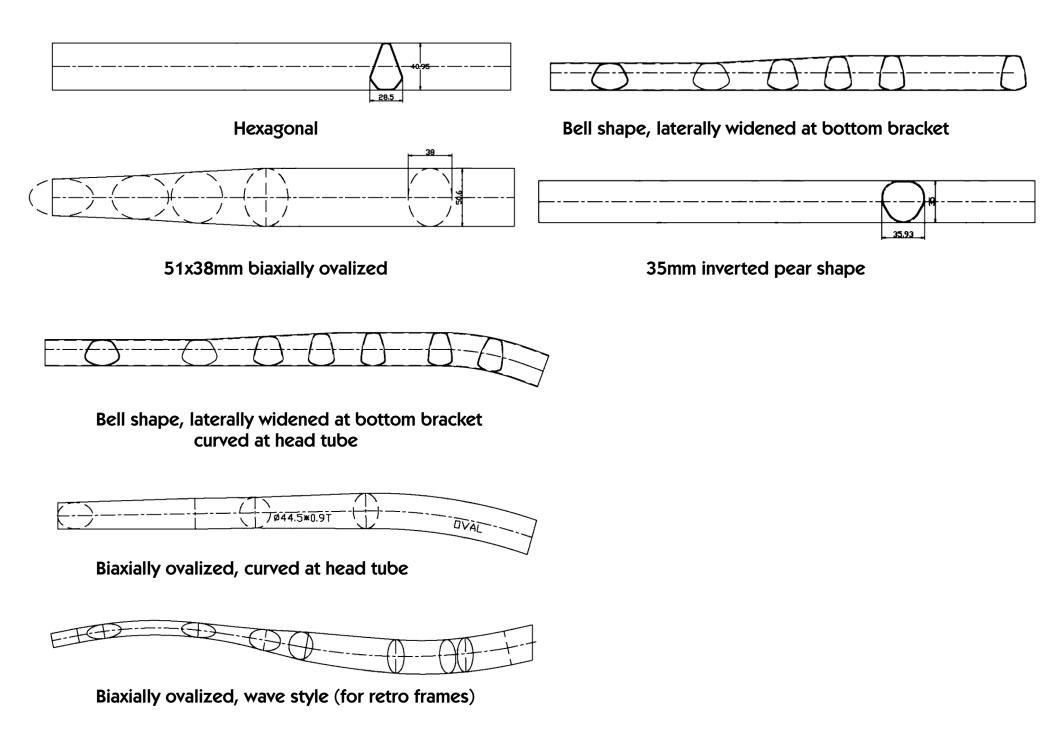
FORK (if applicable)

Steerer diameter: Crown type: Axle to crown distance: Maximum tire width: Front axle width: Front axle type: Brake type: Rack eyelets Fender eyelets Water bottle/Anything Cage bosses

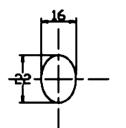
STANDARD DOWN AND SEAT TUBES

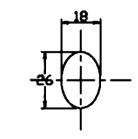


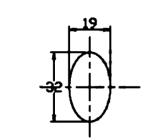
HYDROFORMED DOWN TUBES

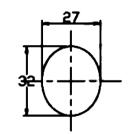


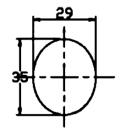
OVAL TUBING







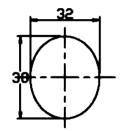


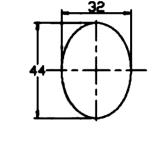


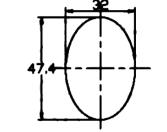
Ø19 OVAL

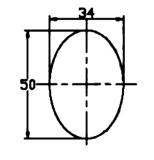
Ø22.2 OVAL Ø25.4 OVAL Ø28.6 OVAL

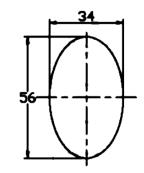
Ø31.8 OVAL







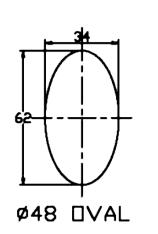


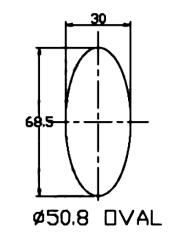


Ø34.9 OVAL Ø38.1 OVAL Ø40 OVAL

Ø42 OVAL

Ø44.5 UVAL





ROUND TUBING

14mm	26.8mm	33mm	42mm
16mm	27.2mm	34.9mm	44.5mm
19mm	28.6mm	36mm	48mm
22.2mm	29.8mm	38.1mm	50.8mm
25.4mm	31.8mm	40mm	

SEAT STAYS

CHAIN STAYS

